

Mobile House Quotation List					
Item W*L*H	Photo	Size/Weight	Unit Price (USD)/set		
13ft Prefabricated Office L13ft*W7ft W2.22m * L3.96m * H2.42m	With 1 bathroom , 1 cabinet and 1 sofa bed inside With UV marble Panel in washing room	USA or European Standard			
1350kg/set could loading 3 sets/40HC	1000 TOSE TOSE TOSE TOSE TOSE TOSE TOSE TOSE	Australia Standard (only for AU & NZ)			
20ft Flat pack Folding house kg/set could loading 10 sets/40HC 钣金框架+钣金折叠墙	All Empty inside Outer Size after Assembly: W2.48m * L5.91m *H 2.57m Inner Size After Assembly: W2.32m * L5.75m *H 2.4m Top : Alum Plate Flat Cover Frame: Steel Frame Frame Color: RAL7015 Grey or RAL9011 Black Wallboard:70mm-EPS	USA or European Standard			
	Window: White Broken bridge Aluminum, sliding window with fly screen	Australia Standard (only for AU & NZ)			
20ft Prefabricated Office L20ft*W7ft W2.22m * L5.96m * H2.42m	With 1 bathroom , 1 cabinet and 1 sofa bed inside With UV marble Panel in washing room Same Layout as the 13ft one, just length change from 13ft into 20ft.	USA or European Standard			
1500kg/set could loading 2 sets/40HC		Australia Standard (only for AU & NZ)			

20ft-Type-C L20ft*W7ft W2.22m * L5.96m * H2.42m	With UV marble Panel in washing room	With 1 bathroom in the middle ,1 bedroom with sofa bed and cupboard inside ,1 room including Kitchen cabinet with basin . 110V or 220V USA or European Standard	
1855kg/set could loading 2 sets/40HC		With 1 bathroom in the middle ,1 bedroom with sofa bed and cupboard inside ,1 room including Kitchen cabinet with basin . 240V Australia Standard (only for AU & NZ)	
20ft-Type-D L20ft*W7ft W2.22m * L5.96m * H2.42m	With UV marble Panel in washing room	With 1 bathroom and Kitchen cabinet with basin 110V or 220V USA or European Standard	
1620kg/set could loading 2 sets/40HC		With 1 bathroom and Kitchen cabinet with basin 240V Australia Standard (only for AU & NZ)	
20ft-Type-D Simplified Version	With UV marble Panel in washing room	With 1 bathroom (no shower) and Kitchen cabinet with basin 110V or 220V	
L20ft*W7ft W2.22m * L5.96m *		USA or European Standard	
L20ft*W7ft		With 1 bathroom (no shower) and Kitchen cabinet with basin 240V Australia Standard (only for AU & NZ)	
L20ft*W7ft W2.22m * L5.96m * H2.42m 1620kg/set could loading 2		With 1 bathroom (no shower) and Kitchen cabinet with basin 240V	

With New Outlooks基 础款+新外观(38+14金属 雕花板)

W19ft * L20ft Prefabricated Folding house

No Electrics

Size: W5.85*L5.96*H2.53m 3500kg/set Could Loading 2 sets/40HC



USA or Europe Standard

Doubleglazing, Fire-resistance EPS Wall panels, plastic-steel window with grid net design, 1 bathroom including toilet, basin & shower.

Australia Standard (only for AU & NZ)

Doubleglazing, Fire-resistance EPS Wall panels, plastic-steel window with grid net design, 1 bathroom including toilet, basin & shower.

with Kitchen cabinet 基础款带厨房橱柜 常规卫生间

W19ft * L20ft
Prefabricated Folding
house
No Electrics

Size: W5.85*L5.96*H2.53m

3500kg/set Could Loading 2 sets/40HC



USA or European Standard

Doubleglazing, Fire-resistance EPS Wall panels, plastic-steel window with grid net design, 1 bathroom including toilet, basin & shower.

Add the kitchen cabinet.

Australia Standard (only for AU & NZ)

Doubleglazing, Fire-resistance EPS Wall panels, plastic-steel window with grid net design, 1 bathroom including toilet, basin & shower.

Add the kitchen cabinet.

with Kitchen cabinet With New Outlooks

基础款带厨房橱柜+新外 观(38+14金属雕花板) W19ft * L20ft Prefabricated Folding house No Electrics

Size: W5.85*L5.96*H2.53m 3500kg/set Could Loading 2 sets/40HC







USA or Europe Standard

Doubleglazing, Fire-resistance EPS Wall panels, plastic-steel window with grid net design, 1 bathroom including toilet, basin & shower.

Add the kitchen cabinet.

Australia Standard (only for AU & NZ)

Doubleglazing, Fire-resistance EPS Wall panels, plastic-steel window with grid net design, 1 bathroom including toilet, basin & shower.

Add the kitchen cabinet.

With 2 Bedrooms, with Kitchen cabinet, with electrics.

2室1厅一厨一卫,布电线,卫生间干湿分离

W19ft * L20ft Prefabricated Folding house

Size: W5.85*L5.96*H2.53m

3500kg/set Could Loading 2 sets/40HC



USA or Europe Standard

Doubleglazing, Fire-resistance EPS Wall panels, plastic-steel window with grid net design, 1 bathroom including toilet, basin & shower.

Add the kitchen cabinet.

Australia Standard (only for AU & NZ)

Doubleglazing, Fire-resistance EPS Wall panels, plastic-steel window with grid net design, 1 bathroom including toilet, basin & shower.

Add the kitchen cabinet.

With 2 Bedrooms, with Kitchen cabinet, with electrics. and new outlooks

2室1厅一厨一卫,布电线,新外观(38+14金属雕花板)卫生间干湿分离W19ft * L20ft Prefabricated Folding house

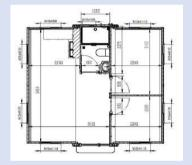
Size: W5.85*L5.96*H2.53m 3500kg/set Could Loading 2 sets/40HC



USA or Europe Standard

Doubleglazing, Fire-resistance EPS Wall panels, plastic-steel window with grid net design, 1 bathroom including toilet, basin & shower.

Add the kitchen cabinet.



Australia Standard (only for AU & NZ)

Doubleglazing, Fire-resistance EPS Wall panels, plastic-steel window with grid net design, 1 bathroom including toilet, basin & shower.

Add the kitchen cabinet.

With 2 Bedrooms, with Kitchen cabinet, with electrics. 1 side change into glass wall with a glass side door.

<mark>2</mark>室1厅一厨一卫,布电 线,卫生间干湿分离,一 侧换成玻璃幕墙带小侧门

W19ft * L20ft
Prefabricated Folding
house
Size:
W5.85*L5.96*H2.53m

3500kg/set Could Loading 2 sets/40HC











USA or Europe Standard

Doubleglazing, Fire-resistance EPS Wall panels, plastic-steel window with grid net design, 1 bathroom including toilet, basin & shower.

Add the kitchen cabinet.

Australia Standard (only for AU & NZ)

Doubleglazing, Fire-resistance EPS Wall panels, plastic-steel window with grid net design, 1 bathroom including toilet, basin & shower.

Add the kitchen cabinet.

13ft

W19ft * L13ft
Prefabricated Folding
house
No Electrics

Size: W5.85*L4*H2.53m

2560kg/set Could Loading 3 sets/40HC



USA or European Standard

Doubleglazing, Fire-resistance EPS Wall panels, plastic-steel window with grid net design, 1 bathroom including toilet, basin & shower.

Australia Standard (only for AU & NZ)

Doubleglazing, Fire-resistance EPS Wall panels, plastic-steel window with grid net design, 1 bathroom including toilet, basin & shower.

40ft

Regular 2.2m inner height

W19ft * L40ft
Prefabricated Folding
house
With Electrics
with kitchen cabinets
With 3 Bedrooms 70mm
Wall

Outer Size: W6.194*L11.88*H2.55m Inner Size: W5.94*L11.79*H2.2m

6110kg/set Could Loading 1 sets/40HC

W15ft * L20ft
Prefabricated Folding
house
No Electrics

2650kg/set

Could Loading 6 sets/40HC







USA or European Standard

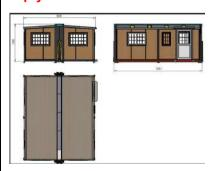
Doubleglazing, Fire-resistance EPS Wall Panel, Broken Briage window with flysheet, 1 bathroom with toilet & shower, basin inside, 3 bedrooms.

Australia Standard (only for AU & NZ)

Doubleglazing, Fire-resistance EPS Wall Panel, Broken Briage window with flysheet, 1 bathroom with toilet & shower, basin inside, 3 bedrooms.



Outer Size: L5.85*W4.8*H2.51m Inner Size: L5.45*W4.58*H2.3m Packing Size: L5.85*W0.75*H2.55m Empty inside



W17ft * L20ft Prefabricated Folding house No Electrics

2725kg/set

Could Loading 4 sets/40HC





Outer Size: L5.85*W5.34*H2.51m Inner Size: L5.45*W4.87*H2.3m Packing Size: L5.85*W1*H2.55m

Empty inside



13ft

W17ft * L13ft
Prefabricated Folding
house
No Electrics

1970kg/set

Could Loading 6 sets/40HC



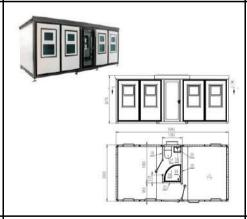


outer Size: L4*W5.85*H2.53m Inner Size:L3.5m* W4.88*H2.3m Pakcing Size:L4m *W1m * H2.55m Empty inside

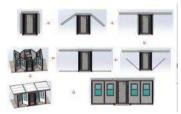


Fodable house with wiring and water pipes

4 pcs /40HC



outer Size: L2.9*W6.05*H2.53m Inner Size:L2.75m* W5.9*H2.2m Pakcing Size:L2.9m *W2.25m * H2.55m 1 bathroom including toilet, basin, enclosed shower parts.



Steel Roof

40HC loading 24 pcs







Steel Roof With 1.4m Porch 40HC loading 16 pcs			
Steel Roof with 2m Porch & Fence 40HC loading 8 pcs?			
Trailer For 20ft Mobile house	Load weight capacity: 6000kg Materil: 50*150mm Welding Square Tube		
340kg 8 pcs/40HC	50*100mm Galvanised Square Tube 4 Road tyers	00	