

# ■ PRODUCT CATALOG LIST



V	LED Area Post Top Light	Page 4
	LED Highbay Light	Page 5
	LED Street Light	Page 6
V	LED Solar Area Light	Page 7
	LED Stadium Light	Page 8
	LED Floodlight/ Tunnel Light	Page 9
	LED Gas Station/ Canopy Light	Page 10
THE RESIDENCE OF THE PARTY OF T	LED Wallpack Light	Page 11

	LED Solar Street Light	Page 12
	LED Corn Light/Garden Light	Page 13
	LED Retrofit Kit	Page 13
T. Land Joseph	LED Linear Highbay/ LED Tri-proof Light	Page 14
	LED Growth Light	Page 15
3	LED Work Light/Temporary Working Light	Page 16
	Adjustable power/color temperature all in one	Page 17



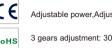


Power	Size
30W	<b>Ø</b> 345x563mm
50W	<b>Ø</b> 345x563mm
75W	<b>Ø</b> 345x563mm
100W	<b>Ø</b> 345x563mm
150W	<b>Ø</b> 345x563mm



# Specification:

	Power	Size
	30/50/75W	<b>Ø</b> 345x563mm
Intertek	75/100/120/150W	<b>Ø3</b> 45x563mm
CE	Adjustable power,Adjustable	color temperature all in c



3 gears adjustment: 3000K, 4000K, 5000K.



# Specification:

Size
<b>Ø</b> 379x350mm
<b>Ø</b> 379x350mm
<b>Ø</b> 379x350mm
<b>Ø</b> 379x350mm



# Specification:

	Power	Size
$C \in$	60W	<b>Ø</b> 360x504mm
	100W	<b>Ø</b> 360x504mm
RoHS	50W	<b>Ø</b> 360x504mm



# Specification:

CE

C €

Power	Size
60W	<b>Ø</b> 450x542mm
80W	<b>Ø</b> 450x542mm
100W	<b>Ø</b> 450x542mm
120W	<b>Ø</b> 450x542mm



# Specification:

( (	Power	Size
~	30W	Ø365x536mm
RoHS	50W	<b>Ø</b> 365x536mm



# Specification:

Power	Size
30W	Ø450x524mm
40W	Ø450x524mm
50W	Ø450x524mm
60W	Ø450x524mm
80W	Ø450x524mm
100W	Ø450x524mm
120W	Ø450x524mm



# Specification:

Specification:

Power	Size
200W	420*420*463mm
240W	420*420*463mm
320W	420*420*463mm



# Specification:

Power	Size
100W	<b>Ø</b> 620x375mm
120W	<b>Ø</b> 620x375mm
150W	<b>Ø</b> 620x375mm

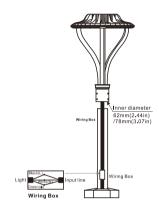


Power	Size
30W	<b>Ø</b> 400x700mm
50W	<b>Ø</b> 400x700mm
75W	<b>Ø</b> 400x700mm
100W	<b>Ø</b> 400x700mm

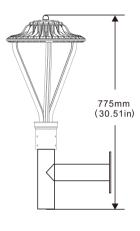
# Key Features:

- ▼ High performance LED fixture 130lm/W
- ► High precision die casting aluminum, anodic oxidation, higher level of corrosion-proof
- ▼ Stable and durable, easy installation and lower maintenance
- Air cooling design IP67 Rated enclosure
- ► Replacing 100W-1000W Metal Halide
- Optional with photocell
- 5 years warranty

# Installation Method:







Campus lighting.

- Garden lighting.
- Parking lot lighting.

- Community lighting.
- Street lighting.









Power	Size
60W	<b>Ø</b> 230x111mm
100W	<b>Ø</b> 280x164mm
150W	<b>Ø</b> 338x167mm
200W	<b>Ø</b> 400x164mm
240W	<b>Ø</b> 400x172mm
300W	<b>Ø</b> 400x255mm



# Specification:

Power	Size
60/75/100/120W	<b>Ø</b> 290x174mm
75/100/120/150W	<b>Ø</b> 340x181mm







Power	Size(Cover)
60W	<b>Ø</b> 310x187mm
100W	Ø310x150mm
150W	Ø310x105mm
200W	<b>Ø</b> 410x205mm
240W	<b>Ø</b> 410x205mm
300	<b>Ø</b> 410x205mm
400W	Ø575x205mm





## Specification:

Power	Size
100W	<b>Ø</b> 250x178mm
150W	Ø300x181mm
200W	<b>Ø</b> 345x183mm







Power	Size
30W	<b>Ø</b> 250x110mm
50W	<b>Ø</b> 250x110mm





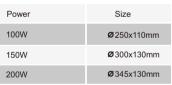
# Specification:

Power	Size
100W	<b>Ø</b> 290x174mm
150W	<b>Ø</b> 340x181mm
200W	<b>Ø</b> 380x183mm

# Specification:



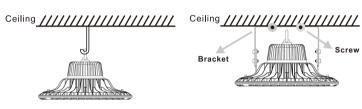




# Key Features:

- ▼ High performance LED fixture 130lm/W
- ► High precision die casting aluminum, anodic oxidation, higher level of corrosion-proof
- ▼ Stable and durable, easy installation. And lower maintenance
- Air cooling design IP65 Rated enclosure
- ▼ Replacing 100W-1000W Metal Halide
- Optional with photocell. Microwavew sensor
- 5 years warranty

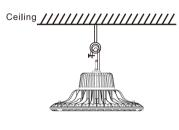
# Installation Method:



2.Bracket type 1. The suspension loop



3. Suspension chain




4.Hook hanger

- Parking area lighting
- Workshop lighting

- Warehouse lighting
- Indoor stadium lighting





Warehouse lighting



**Factories lighting** 



**Garage lighting** 

# **LED Street Light**







# Specification:

Power	Size
50W	616x250x72mm
100W	616x250x72mm
150W	616x250x72mm



# Specification:

Specification:

Power	Size
200W	616x420x80mm
240W	616x420x80mm
300W	616x420x80mm





Size
616x250x72mm



3 gears adjustment: 3000K, 4000K, 5000K. Specification:



CE
RoHS

Power	Size
100W	536x316x70mm
150W	536x316x70mm
240W	625x316x70mm
300//	710v316v80mm





N.	Intertek
ð	CE
	RoHS

 $\epsilon$ 

Adjustable power, Adjustable color temperature all in one

3 gears adjustment: 3000K, 4000K, 5000K.

# Specification:

Power	Size
50W	560* 200* 98mm
100W	610* 245* 98mm
150W	660* 245* 98mm
200W	712* 300* 98mm
300W	714* 340*98mm





# Specification:

Power	Size
50W	568* 200* 109mm
100W	613* 240* 109mm
150W	680* 260* 109mm
200W	693* 300* 109mm
300W	793* 300* 109mm





# Specification:

k	Power	Size
	50W	463* 173* 87mm
ī	100W	611* 240* 89mm
S	150W	680* 260* 89mm

408\* 230\*105mm

508\* 230\*105mm 600\* 257\*108mm

Specification:





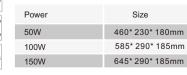
# Specification:

Power	Size
50W	522*205*90mm
100W	508*291*94mm
150W	569*291*94mm
200W	680*307*94mm
300W	842*307*94mm









Specification:

Power	Size
200W	616x420x80mm
240W	616x420x80mm
300W	616x420x80mm

# Key Features:

- ▼ High performance LED fixture 130lm/W
- ▼ High precision die casting aluminum, anodic oxidation, higher level of corrosion-proof.
- ▼ Stable and durable, easy installation and lower maintenance
- Air cooling design Ip67 Rated enclosure
- ▼ Replacing 100W-1000W Metal Halide
- Optional with photocell. Microwavew sensor
- 5 years warranty

# Optional type:



Standard: no sensor

Photocell sensor

Microwave sensor

Adjustable power and CCT ( All in one)

# Installation Method:

Slip Fiter Arm Mount

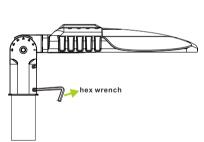


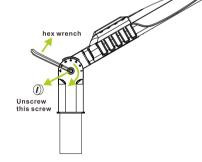




Trunnion-A







Application:

- Area lighting/Street lighting
- Industrial lighting
- Stadium lighting
- Port wharf lighting
- Roadway lighting





Roadway lighting



Roadway lighting

Page 6

# LED Solar Street Light



RoHS





## Specification:

Power	Size
15W	<b>Ø</b> 405x535mm
20W	<b>Ø</b> 405x535mm
25W	<b>Ø</b> 540x529mm
40W	<b>Ø</b> 540x529mm
50W	Ø850x529mm
80W	Ø850x529mm
100W	Ø850x529mm



# Specification:

Power	Size
15W	410x365x41mm
20W	410x365x41mm
25W	410x365x41mm
40W	410x365x41mm
50W	680x510x41mm
80W	680x510x41mm
100W	680x510x41mm





Specification: 615\*365\*160mm 720\*365\*160mm







Slant Design

# Specification:

Power	Size
15W	<b>Ø</b> 405x582mm
20W	<b>Ø</b> 405x582mm
25W	<b>Ø</b> 540x571mm
40W	<b>Ø</b> 540x571mm
50W	<b>Ø</b> 850x680mm
80W	Ø850x680mm
100W	Ø850x680mm



Slant Design

Specification:

Power	Size
15W	393x365x538mm
20W	393x365x538mm
25W	393x365x538mm
40W	393x365x538mm
50W	510x647x618mm
80W	510x647x618mm
100W	510x647x618mm







Specification: 887\*400\*280mm 150W 1160\*400\*280mm

1435\*400\*280mm



Specification:

Power	Size
5W	<b>Ø</b> 250x495mm
10W	<b>Ø</b> 250x495mm



C	$\epsilon$
Rol	45

# Specification:

Power	Size
5W	<b>Ø</b> 250x384mm
10W	<b>Ø</b> 250x384mm



Specification:

Power	Size
5W	<b>Ø</b> 250x743~984mm
10W	<b>Ø</b> 250x743~984mm



# Application:

- Area lighting/Street lighting
- Industrial lighting
- Stadium lighting
- Port wharf lighting
- Roadway lighting
- Airports lighting.



# Key Features:

The patented product adopts the integrated design of battery pack and lamp body controller.

Size

- Fully automatic intelligent light control, time control, remote control function, charging during the day and automatically lighting at night.
- It adopts one-piece aluminum casing, imported high-efficiency light source, full power solar panel, anti-corrosion, waterproof and lightning protection.
- This product is specially designed for outdoor outdoor lighting, easy to install. Solar power supply, 0 wiring, nail wall, pole, holding cement column and other installation methods.
- ► Suitable for highways, town roads, street lights, rural roads, park lights, courtyard lighting, channel lighting, farms, etc.
- This product solar panel energy efficiency conversion rate of 18% or more, normal sunshine charging more than 8 hours, can supply 3-4 rainy days. Evening (12 hours per night). High temperature resistance 80 degrees, low temperature resistance minus 20 degrees.







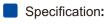






Power	Size
300W	463*400*220mm
400W	530*480*352mm
500W	652*562*352mm
600W	652*562*352mm
800W	786*640*390mm
1000W	786*640*390mm

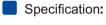




Power	Size
450W	563x335x313mm
900W	665x494x603mm
1350W	665x733x885 mm
1800W	1166x494x603mm







Power	Size
480W	696x414x658mm
720W	603x414x850mm
960W	696x414x850mm
1200W	949x414x580mm



Intertek	
CE	i
RoHS	

Specification:

<b>(11)</b>	Power	Size
ntertek munon	480W	696x414x658mm
$\in$	720W	603x414x850mm
	960W	696x414x850mm
oHS	1200W	949x414x580mm







Power	Size
200W	L436*W323*H111
300W	L436*W418*H111
400W	L436*W525*H111
600W	L436*W747*H111
800W	L850*W580*H188
1200W	L809*W799*H144





C€	Power	Size
	300W	L446*W321*H483
RoHS	600W	L537*W373*H581






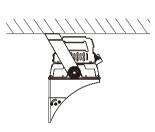
CE	Power	Size
	500W	L598*W416*H290
RoHS	1000W	L770*W549*H37

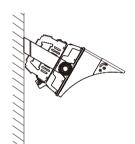
# Key Features:

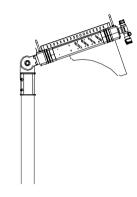
- ▼ High performance LED fixture 130lm/W
- ► High precision die casting aluminum, anodic oxidation, higher level of corrosion-proof
- ▼ Stable and durable, easy installation and lower maintenance
- Air cooling design,IP66 Rated enclosure
- ► Replacing 1500W-6000W Metal Halide
- ▼ Beam Angle is complete which can meet all Angle requirements
- ▼ Thermal Control Technology. Using advanced finite element analysis technology to optimize product heat dissipation structure design
- 5 years warranty

# Installation Method:










- Outdoor stadium
- Indoor stadium
- Golf course
- Football field
- Rugby field
- Outdoor/Indoor basketball court











·	
Power	Size
50W	547*250*74mm
100W	547*250*74mm
150W	547*250*74mm
200W	547*250*74mm
240W	547*420*80mm
300W	547*420*80mm



# Specification:

Power	Size
10W	166*107*32mm
20W	216*152*40mm
30W	226*167*40mm
50W	310*220*50mm
80W	345*245*55mm
100W	402*345*60mm
150W	430*365*60mm
200W	470*360*60mm
300W	565*475*65mm
450W	585*559*70mm



# Specification:

Specification:

. <b></b>	F
Intertek #018007	1
CE	1
	2
RoHS	3

Power	Size
100W	426*378*105mm
150W	426*378*105mm
200W	546*378*105mm
300W	670*378*105mm




Intertek

RoHS

# Specification:













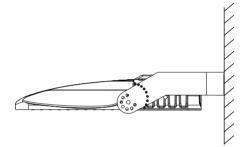


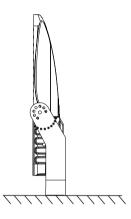


# Key Features:

- ▼ High performance LED fixture 130lm/W
- ► High precision die casting aluminum, anodic oxidation, higher level of corrosion-proof
- ▼ Stable and durable, easy installation and lower maintenance
- Air cooling design Ip66 Rated enclosure
- ▼ Replacing 30W-6000W Metal Halide
- ▼ Beam Angle is complete which can meet all Angle requirements
- Replace conventional Flood Lights
- 5 years warranty

# Installation Method:













# Specification:

A)	Power	Size
ntertek 1010207	250W	590*190*200mm
$\in$	500W	630*240*280mm
	750W	630*240*435mm
oHS	1000W	630*240*590mm
0113	1250W	630*240*745mm
	1500W	630*240*900mm

- Outdoor stadium
- Indoor stadium
- Golf course

- Football field
- Rugby field
- Tunnel Lighting







# LED Gas Station / Canopy Light





# Specification:

and a		
	Power	Size
ntertek	60W	420*420*67mm
$\in$	100W	420*420*67mm
	150W	420*420*67mm
oHS	200W	540*540*67mm
	240W	540*540*67mm
	300W	540*540*67mm



DL G	Specification	n:
. <b>(1)</b>	Power	Size
Intertek	100W	550*550*30mm
CE	150W	550*550*30mm
	200W	550*550*30mm
D. U.C		





	Power	Size
Intertek 4018087	40W	280*280*40mm
$\epsilon$	60W	280*280*40mm
	80W	280*280*40mm
RoHS	100W	382*382*49mm
	120W	382*382*49mm
	150W	382*382*49mm





# Specification:

. <b>(1)</b>	Power	Size
Intertek	50W	420x240x82mm
$C \in$	100W	420x320x82mm
	150W	
RoHS	200W	480x500x82mm
	250W	562x600x82mm













# Specification: CE 245x245x85mm 314x314x95mm 314x314x95mm





us	Power	Size
k	20/30/40/60W	262x262x73mm
	60/80/100/120W	352x352x82mm
s		



wer	Size	4
0/40/60W	262x262x73mm	Seil
0/100/120W	352x352x82mm	-





	Power	Size
Intertek 8010207	40/60/80/100W	<b>Ø</b> 308x72mm
CE		
RoHS		

Adjustable power, Adjustable color temperature all in one 3 gears adjustment: 3000K, 4000K, 5000K.



Specification:

. <b>(1)</b>	Power	Size
Intertek #038307	150W	415x405x141mm
CE	200W	415x405x141mm
RoHS		

Adjustable power, Adjustable color temperature all in one 3 gears adjustment: 3000K, 4000K, 5000K.



هال ا	Power	Size
Intertek 4010007	80/100/120/150W	420x420x67mm
CE	120/160/200/240W	540x540x67mm
RoHS		

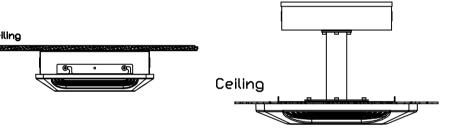
Specification:

Adjustable power, Adjustable color temperature all in one 3 gears adjustment: 3000K, 4000K, 5000K.

# Key Features:

- ► High performance LED fixture 130lm/W
- ▼ Imported original CREE XTE or Lumileds 3030 LED Chip
- Variety of mounting options
- ▼ The surface of lamp housing is anti-corrosion and electrophoresis processed.
- Dust-proof, moisture proof and waterproof, IP65 rated
- Excellent optics design, higher luminous efficiency. uniform light spot, high efficiency, low glare
- Compare to traditional lamps can save energy 70%-80%
- Easy & quick Installation

# Installation Method:



Ceiling |

ATYLE 1:Ceiling installation

ATYLE 2: American installation

ATYLE 3: Embedded installation

- Gas station lighting.
- Petroleum canopies lighting.
- CNG fueling stations lighting.
- Low-medium bay general lighting.
- Soffits lighting.
- Garage lighting.











Power	Size
45W	363x234x196mm
60W	363x234x196mm
80W	363x234x196mm
100W	363x234x196mm
120W	363x234x196mm
140W	363x234x196mm







Power	Size
35W	320x132x115mm
55W	320x132x115mm
80W	320x132x115mm
100W	320x132x115mm





RoHS

# Specification:

Power	Size
75/100/120W	320x132x115mm

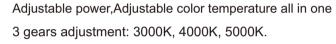




# Specification:

Specification:

Power	Size
60W	322x265x241mm
100W	322x265x241mm











Specification:		
Power	Size	
30W	201x167x90mm	
70W	285x240x160mm	
100W	285x240x160mm	





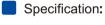
# 2\*10W 2\*15W 2\*18W



# 2\*20W







	Ar	) i i	- Opecinication
		Size	Power
		290x176x130mm	40W
	-	290x176x130mm	60W
1	-9)		
	- AND THE REAL PROPERTY OF THE PERTY OF THE		





# Specification:

90\*260mm

110\*300mm

145\*300mm

145\*300mm

160\*300mm

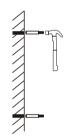
45W	333x159x250mm
60W	333x159x250mm
80W	333x159x250mm
100W	333x159x250mm
120W	333x159x250mm
140W	333x159x250mm

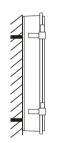
# Key Features:

- ▼ High performance LED fixture 130lm/W
- ► High precision die casting aluminum, anodic oxidation, higher level of corrosion-proof
- ▼ Stable and durable, easy installation and lower maintenance
- Air cooling design Ip66 Rated enclosure
- ▼ Replacing 30W-300W Metal Halide
- ▼ ETL CETL CE ROHS listed
- 5 years warranty

# Installation Method:










- Parking lot Lighting.
- Garden yard Lighting.
- Outdoor Building Lighting.
- High/Low Bay Lighting.
- Building facades lighting.
- Sidewalks lighting.







# LED Solar Street Light





# Specification:

•	
Power	Size
50W	615*365*160mm
80W	720*365*160mm
100W	930*365*160mm



# Specification:

	Power	Size
CE	100W	887*400*280mm
	150W	1160*400*280mm
RoHS	200W	1435*400*280mm





	Power	Size
•	40W	760*430*150mm
ĺ	50W	910*430*150mm
	60W	1160*430*150mm



Specification

	Power	Size
CE	20W	800*416*153mm
	30W	800*416*153mm
RoHS	40W	800*416*153mm



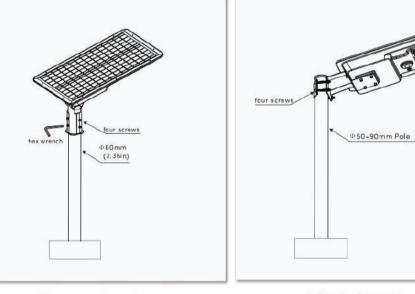
Specification:

3	Power	Size
=	80W	513*302*50mm
s	100W	730*320*50mm

# Key Features:

- Fully automatic intelligent light control, time control, remote control function, charging during the day and automatically.
- It adopts one-piece aluminum casing, imported high-efficiency light source, full power solar panel, anti-corrosion, waterproof and lightning protection.
- This product is specially designed for outdoor outdoor lighting, easy to install. Solar power supply, 0 wiring, nail wall, pole, holding cement column and other installation methods.
- Suitable for highways, town roads, street lights, rural roads, park lights, courtyard lighting, channel lighting, farms, etc.
- 5 years warranty.





1.Round pole Mounting

2.Bracket Mounting

- Parking lot Lighting.
- Street lighting
- Courtyard lighting
- Campus lighting
- Stadium lighting
- Park lighting





# LED Corn Light/Garden Light



# Specification:

	Power	Size
	20W	<b>Ø</b> 100*215mm
(II) us	30W	Ø 100*215mm
4018307	40W	<b>Ø</b> 100*215mm
$\epsilon$	50W	<b>Ø</b> 100*250mm
	60W	<b>Ø</b> 100*250mm
RoHS	80W	<b>Ø</b> 128*271mm
	100W	<b>Ø</b> 128*301mm
	120W	Ø 128*331mm
	150W	<b>Ø</b> 128*331mm



		Specification	n:
	DL G	Power	Size
.00	(A)	6W	<b>Ø</b> 130*45mm
	Intertek	8W	<b>Ø</b> 136*45mm
	CE	10W	<b>Ø</b> 145*45mm
		12W	<b>Ø</b> 165*45mm
	RoHS	15W	<b>Ø</b> 175*45mm
137			

# Specification:

G	Power	Size
<b>1</b>	30W	<b>Ø</b> 128*183mm
U)us ertek	40W	<b>Ø</b> 128*183mm
INSTER I	50W	<b>Ø</b> 128*183mm
$\epsilon$	60W	<b>Ø</b> 128*183mm
	80W	<b>Ø</b> 128*183mm
HS		



1	
	CED US
	CE
	RoHS

_	Specification:	

	Power	Size
	30W	Ø 150*185mm
(I)	40W	Ø 150*185mm
461,0000	50W	Ø 150*185mm
$\in$	60W	<b>Ø</b> 150*185mm
	80W	<b>Ø</b> 150*185mm
RoHS		



# Specification:

<b>.</b>	Power	Size
Intertek	30W	Ø88*265mm
$C \in$	40W	Ø88*265mm
	50W	Ø 88*265mm
RoHS		

# LED Retrofit Kit



# Specification:

DL G	Power	Size
	60W	270*145mm
( <b>(1)</b>	80W	270*145mm
40.00207	100W	270*190mm
$\epsilon$	120W	270*190mm
	150W	270*190mm
RoHS	240W	450*330mm
	300W	450*330mm



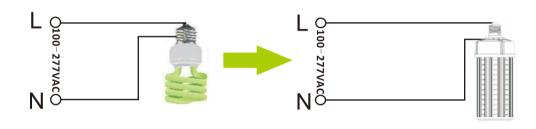
# Specification:

DL C	Power	Size
	60W	<b>Ø</b> 300*330mm
c <b>EID</b> us	80W	<b>Ø</b> 300*330mm
40.00207	100W	<b>Ø</b> 300*330mm
$\epsilon$	120W	<b>Ø</b> 300*350mm
	150W	<b>Ø</b> 300*350mm
RoHS	370W	<b>Ø</b> 365*340mm
	480W	Ø300*340mm

# Key Features:

- ▼ High performance LED fixture 130lm/W
- MH/HPS/HID/MHL/CFL lamp retrofit
- Screw Base Direct Install by bypass ballast
- ▼ 100% Die Casting Heat Sink
- ▼ Universal Base E26/E27E39/E40/EX39
- ▼ ETL CETL CE ROHS listed
- ▼ Stable and durable, easy installment and maintenance

# Installation Method:




E39/E40/Ex39 CFL

E39/E40/Ex39 LED Lamp

# Application:

- ▼ Sports Light/Post Top Light.
- Flood Light/Pole Light.
- ▼ High/Low Bay Light

- Roadway Light/Street Light/Billboard Light.
- Other applicationoadway.









# Specification:

<b>A</b>	Power	Size
Intertek 4030207	60/80/100120W	270*190mm

RoHS 3 gears adjustment: 3000K, 4000K, 5000K.

# LED Linear Highbay/Tri-proof Light








150W

200W





Troffer 2' x2'

# Specification: Power Size 60W 2FT/:590x293mm 100W 4FT/:1173x293mm 150W 200W 240W 300W

# Power Size 25W 1213\*303\*50mm 40W 1213\*303\*50mm

RoHS

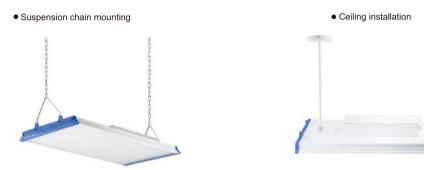
Troffer 1' x4'

# Power Size 20W 600\*83\*48mm 30W 900\*83\*48mm 40W 1200\*83\*48mm 50W 1200\*83\*48mm 60W 1500\*83\*48mm

# Key Features:

- ► High performance LED fixture 130lm/W
- ▼ Replace conventional Linear Highbay Lights
- Precision Die Cast Aluminum Housing
- Fade Resistant Powder Coat Finish
- ▼ Stable and durable, easy installation and lower maintenance

# Installation Method:





- Parking areas lighting.
- Warehouse Lighting.
- Industrial workshop lighting.
- Stadium Lighting.
- Airport Lighting.
- Office lighting.











Folding design

Detachable style

# Specification:

	Power	Size	100
	400W	L1004*W567*H46mm	
	500W	L1004*W720*H46mm	
<b>)</b> us	600W	L1004*W1121*H46mm	
	800W	L1004*W1121*H46mm	
$\epsilon$	1000W	L1004*W1680*H46mm	
Ŧ.	1200W	L1004*W1680*H46mm	
IS	1500W	L1004*W2210*H46mm	
	1600W	L1004*W2210*H46mm	

# Specification:

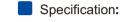
Power	Size
300W	L576*W550*H31mm
400W	L730*W806*H31mm
480W	L730*W806*H31mm

Folding design

# Key Features:

- Full spectrum light output
- Samsung LED chips
- ▼ Ip65 waterproof, Use in moist environment
- Includes remote dimmer
- 0/1-100% knob dimmer
- Added red light for enhanced flowering
- ✓ UL listed power supply(IP 67)

- Aluminum alloy with white/black coat
- Energy efficient, low heat output
- No fans or moving parts, silent running
- Excellent heat dissipation
- Easy Installation
- Control multiple units with iLink technology
- Lightweight slimline design





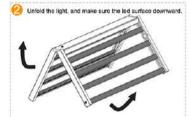




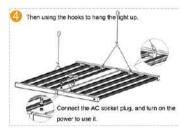
Specification:

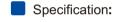
# Installation Method:

























# Application:

- Grow tent
- Greenhouse
- Horticulture lighting
- Hydroponic cultivation

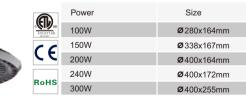
- Industry hempgrowth
- Marijuana Cannabis lighting
- Indoor planting growth
- Farming plants research








# Specification:



















	Specification:		
	CE	Power	Size
8		30W	L1266*H335
	RoHS	50W	L1266*H335







Specification:		
CE	Power	Size
	5W	L110*W47*H583
RoHS	10W	L110*W47*H583

## Specification: Size Ø 110\*262mm **Ø** 110\*262mm Ø 110\*262mm Ø 110\*297mm **Ø** 110\*297mm Ø 150\*375mm Ø 150\*375mm 120W Ø 150\*375mm



$\epsilon$	Power	Size
	80W	H2032x880mm
RoHS	100W	H2032x880mm
	120W	H2180x1200mm
	150W	H2180x1200mm

Specification:










Specification:

5 lights or 10 lights per string







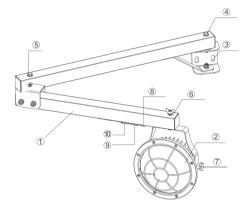
With 4-8' tripod



# Key Features:

- Reliability: LED dock light is high impact resistant with appropriate structure design; with polyester powder coated surface; long time use in high and temperature and corrosive environment
- ▼ Safety: dust proof and water proof with tightening structure for the oading dock light
- ► Energy-saving: high efficient semiconductor light-emitting technology, Solar power, zero electricity
- ▼ Economy: long lifespan LED SMD; maintenance-free
- ▼ Convenience: U-tape bracket Mounting
- ▼ Uniqueness: providing excellent optical performance by adopting high reflecting, high transmittance focus lens
- Over 50000 hours lifetime and offer 5 years warranty

# Product Diagram:



- ① Bracket
- ② LED Lmap
- 3 M8 screw hole × 4
- 4 180° rotatable joint
- ⑤ 330° rotatable joint
- ⑥ ⑦ 360° rotatable joint
- 8 Switch
- 9 10 Receptacle on bracket

- Factory Lighting.
- Dock Lighting.
- Warehouse Lighting.
- Goods shelf Lighting.
- Container Lighting.













# All styles as follows:



# Specification:

Power	Size	
30/50/75W	<b>Ø</b> 345x563mm	
75/100/120/150W	<b>Ø3</b> 45x563mm	
Adjustable power,Adjustable color temperature all in or		



# Specification:

Power	Size
60/75/100/120W	<b>Ø</b> 290x174mm
75/100/120/150W	<b>Ø</b> 340x181mm



3 gears adjustment: 3000K, 4000K, 5000K.



# Specification:

$\epsilon$	1 OWCI	Size
	150/200/240/320W	1216*400*68mm
HS	Adjustable Power/CCT all in one	
	3 gears adjustment: 3000K, 4000K, 5000K.	



## Specification:

Power	Size
30/50/75W	<b>Ø</b> 400x700mm
75W/100W/120W/150W	<b>Ø</b> 400x700mm

Adjustable Power/CCT all in one 3 gears adjustment: 3000K, 4000K, 5000K.



# Specification:

3 gears adjustment: 3000K, 4000K, 5000K.

Power	Size
50/80/100/120W	616x250x72mm

Adjustable power, Adjustable color temperature all in one 3 gears adjustment: 3000K, 4000K, 5000K.



# Specification:

Power	Size
100/150/200/240W	616x250x72mm

Adjustable power, Adjustable color temperature all in one

RoHS 3 gears adjustment: 3000K, 4000K, 5000K.

Specification:



# Specification:

Power	Size(Lamp)	
30W/50W-2in1	Ø205x124mm	
udjustable Power/CCT all in one		

3 gears adjustment: 3000K, 4000K, 5000K.



# Specification:

	Power	Size
8	30/40/50/60W	<b>Ø</b> 100x250mm
]	80/100/120/150W	<b>Ø</b> 128x301mm

Adjustable Power/CCT all in one 3 gears adjustment: 3000K, 4000K, 5000K.



Power	Size
20/30/40/60W	262x262x73mm
60/80/100/120W	352x352x82mm

Adjustable power, Adjustable color temperature all in one 3 gears adjustment: 3000K, 4000K, 5000K.



	Intertek
9	CE

	Power	Size
	40/60/80/100W	<b>Ø</b> 308x72mm
Ad	justable power,Adjustable col	or temperature all in one

3 gears adjustment: 3000K, 4000K, 5000K.



# Specification:

<b>D</b>	Power	Size(Lamp)
ertek erer	20/30/40/50W-4in1	248x248x85r
<b>(</b> -		

Adjustable Power/CCT all in one 3 gears adjustment: 3000K, 4000K, 5000K.



# Specification:

Specification:

Size
320x132x115mm
320x132x115mm

Adjustable power, Adjustable color temperature all in one 3 gears adjustment: 3000K, 4000K, 5000K.



# Specification:

·	
Power	Size
30/45/60/80W	290x176x130mm

Adjustable power, Adjustable color temperature all in one 3 gears adjustment: 3000K, 4000K, 5000K.



# Specification:

Power	Size
60/80/100120W	270*190mm

Adjustable power, Adjustable color temperature all in one 3 gears adjustment: 3000K, 4000K, 5000K.



# Specification:

us	Power	Size
ik .	80/100/120/150W	420x420x67mm
	120/160/200/240W	540x540x67mm

RoHS Adjustable power,Adjustable color temperature all in one 3 gears adjustment: 3000K, 4000K, 5000K.